Corridor Demographics

	Within ¼ Mile of Rapid Bus Stations	Within ½ Mile of Rapid Bus Stations
Population (2010)	43,300	83,600
Housing Units (2010)	20,400	39,100
Total Jobs (2008)	21,200	41,400



Lake and Nicollet

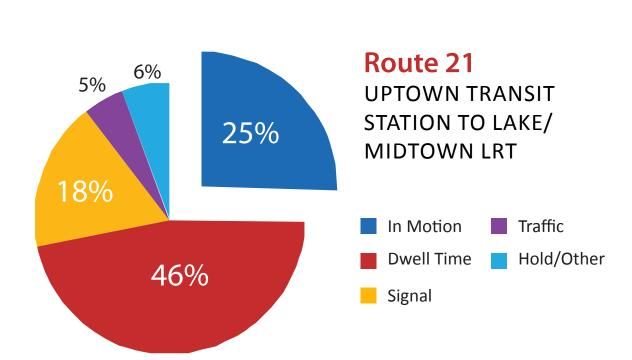
Current Bus Service

Route	21	53
Average Weekday Bus Speed	10.0 miles per hour	13.2 miles per hour
Average Weekday Riders in Corridor	10,000	
On-time Performance	86.1%	88.4%
Frequency (Rush Hours)	10 Minutes	20/30 Minutes



Lake and Cedar

Current Bus Travel Time





Lake and Portland



Marshall and Cleveland

Overview

Concept

Bus

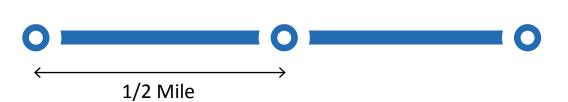
Rapid

Corridor Length: 8.5 Miles Number of Stations: 24 Stations per Mile: 2.8

Frequency and Stop Spacing

Weekday Rush Hours

Rapid Bus: 7.5-minute Service

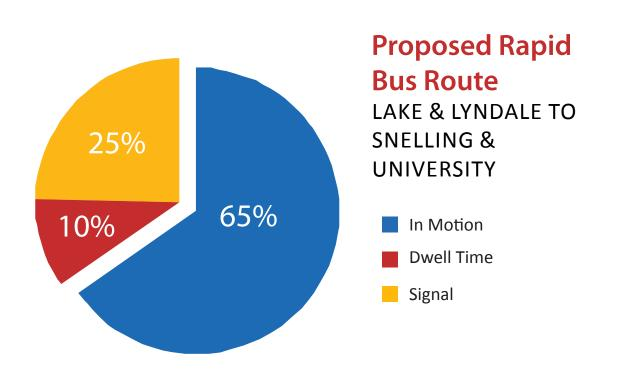


Route 21: 20-minute Service



Route 53: Replaced by Rapid Bus

Rapid Bus Travel Time



Travel Time Savings

33 Minutes 30% Faster		
22 Minutes		
e 21 48 Minutes		
LAKE & LYNDALE TO SNELLING & UNIVERSITY		
ALE TO SNELLING & UNIVERSITY		

